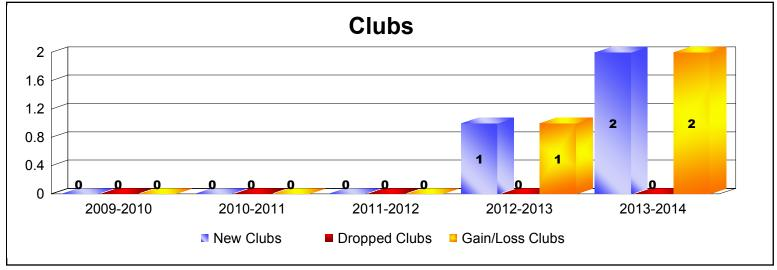
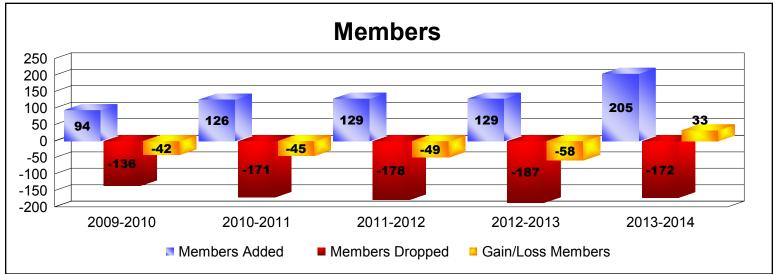
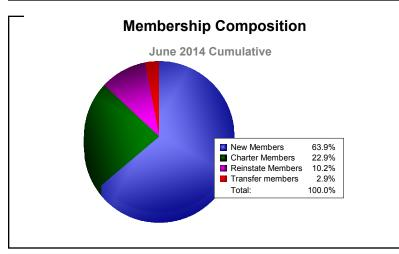
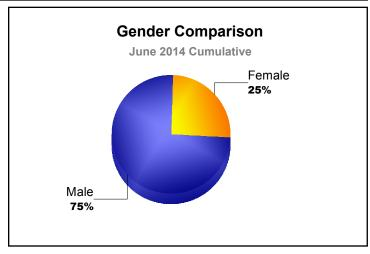
District 16 N As of June 2014 Cumulative

Year	New Clubs	Dropped Clubs	Gain/ Loss Clubs	New Members	Charter Members	Reinstate Members	Transfer Members	Total Member Added	Total Members Dropped	Gain/ Loss Members
2009-2010	0	0	0	84	0	5	5	94	-136	-42
2010-2011	0	0	0	111	0	6	9	126	-171	-45
2011-2012	0	0	0	120	0	7	2	129	-178	-49
2012-2013	1	0	1	97	26	6	0	129	-187	-58
2013-2014	2	0	2	131	47	21	6	205	-172	33
Average	1	0	1	109	15	9	4	137	-169	-32









MBR0065 Page 1 of 1 9/2/2014 12:31:41PM